Assay Development Working Group - Experiments for Assay Characterization

Experiment 1: Response Curve

- Development of multipoint response curve (1 blank and a minimum of 6 concentration points).
- Samples prepared in digested matrix background (i.e. plasma, tissue, cells, etc).
- Used for the determination of LOD, LLOQ and linearity.
- Multiple replicates analyzed.



Experiment 2: Mini-Validation of Repeatability

- Examines intra- and inter-assay variability.
- Uses the LLOQ from Experiment 1 from which 3 concentrations (Low, Medium and High) are used to assess repeatability.
- 3 replicates processed and measured on 5 different days.



Experiment 3: Selectivity

- Examines the response of a peptide in six different biological replicates of the matrix.
- Replicates analyzed with no spike and % the Medium and Medium concentrations defined in Experiment 2.



Experiment 4: Stability

- Examines the stability of a peptide spiked into a background matrix
- Stability assessed based on peak area variability following:
 - different storage conditions (4C and -70C) over time.
 - freeze-thaw cycles
- Variability compared to data collected from Experiment 2.



Experiment 5: Reproducible Detection of Endogenous Analyte

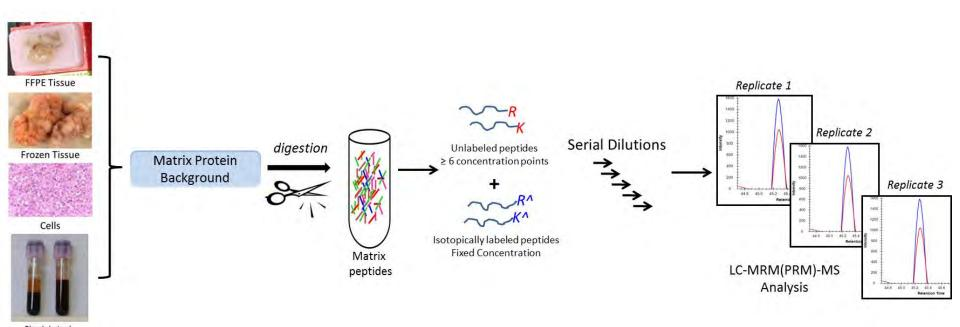
- Representative sample containing endogenous analyte is digested 5 times on each of 5 days.
- Examines intra- and inter-assay variability of the entire assay workflow, including digestion.

Experiment 1: Response Curve

KEY POINTS

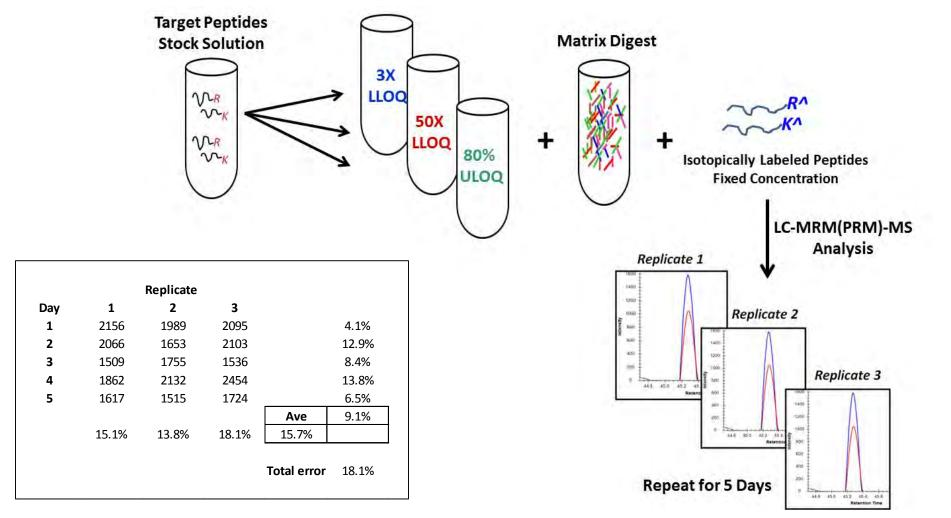
products

- Development of multipoint response curve (1 blank and a minimum of 6 concentration points).
- Samples prepared in digested matrix background (i.e. plasma, tissue, cells, etc).
- Used for the determination of LOD, LLOQ and linearity.
- Multiple replicates analyzed.



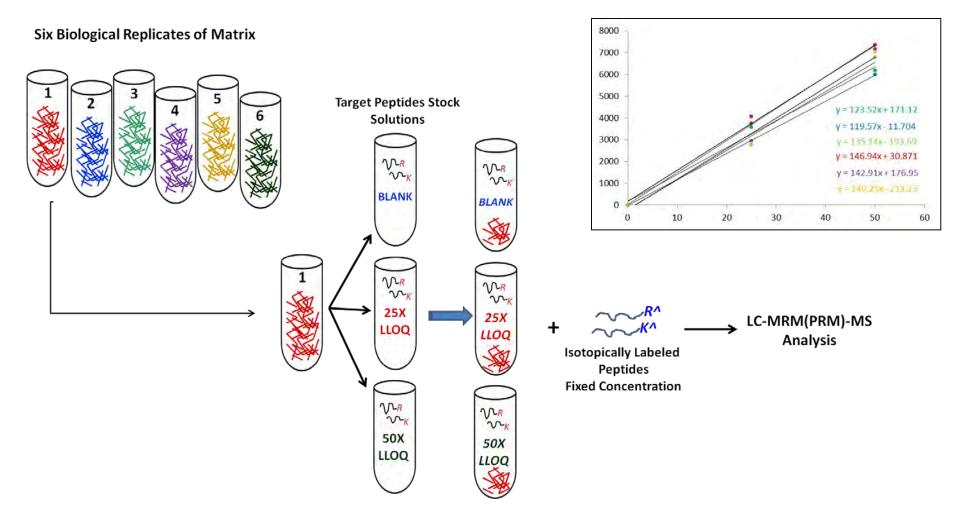
Experiment 2: *Mini-Validation of Repeatability*

- Examines intra- and inter-assay variability.
- Uses the LLOQ from Experiment 1 from which 3 concentrations (Low, Medium and High) are used to assess repeatability.
- 3 replicates processed and measured on 5 different days.



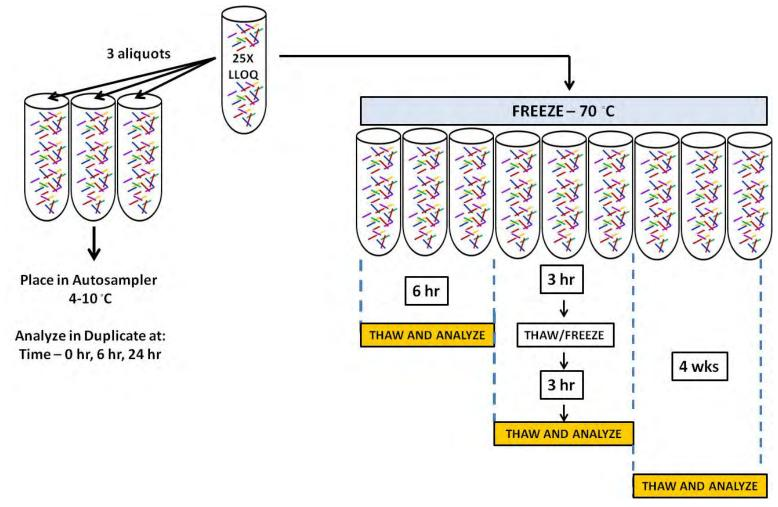
Experiment 3: *Selectivity*

- Examines the response of a peptide in six different biological replicates of the matrix.
- Replicates analyzed with no spike and ½ the Medium and Medium concentrations defined in Experiment 2.



Experiment 4: **Stability**

- Examines the stability of a peptide spiked into a background matrix
- Stability assessed based on peak area variability following:
 - different storage conditions (4C and -70C) over time.
 - freeze-thaw cycles
- Variability compared to data collected from Experiment 2.



Experiment 5: Reproducible Detection of Endogenous Analyte

- Representative sample containing endogenous analyte is digested 5 times on each of 5 days.
- Examines intra- and inter-assay variability of the entire assay workflow, including digestion.

